### OT FIT 15/220-240/350 CS S MINI (NEW)

OPTOTRONIC FIT CS MINI | Compact constant current LED driver - Non dimmable



#### Product family features

Supply voltage: 220...240 V
Line frequency: 50 Hz | 60 Hz
Line voltage: 198...264 V

According to EN 61347-1, 61347-2-13, 62384
RI suppression according to CISPR 15
Line harmonics according to IEC 61000-3-2

- Immunity according to IEC 61547

#### Product family benefits

- Small housing for flexible luminaire designs
- Higher quality of light thanks to < 3% output ripple current
- Operating temperature: up to 60 °C
- User flexibility with four different output currents from one driver
- Flexible current selection via DIP switch
- Reversible overtemperature, overload, short-circuit and open-circuit protection
- High efficiency (up to 90%)

#### Areas of application

- Extra small design for downlights, spotlights and other indoor luminaries
- Suitable for luminaires of protection classes I and II
- Suitable for indoor SELV installations



#### Technical data

#### **Electrical data**

Nominal input voltage	220240 V
Nominal output current	225/250/325/350 mA <sup>1)</sup>
Nominal output power	6.714.7 W
Nominal output voltage	3042 V
Maximum output power	14.7 W
Mains frequency	50/60 Hz
Input voltage AC	198264 V <sup>2)</sup>
Default output current	350 mA
Device power loss	2.1 W <sup>3)</sup>
Efficiency in full-load	88 % <sup>4)</sup>
Galvanic isolation primary/secondary	SELV
Inrush current	16.5 A
Max. ECG no. on circuit breaker 10 A (B)	34
Max. ECG no. on circuit breaker 16 A (B)	56
Max. ECG no. on circuit breaker 25 A (B)	not relevant
Output current tolerance	±7.5 %
Output PSTLM	≤1
Output ripple current (100 Hz)	< 3 % <sup>5)</sup>
Output SVM	≤0.4
Power factor λ	0.87C0.95 <sup>6)</sup>
Protective conductor current	not relevant
Surge capability (L-N)	1 kV
Surge capability (L/N-Ground)	2 kV
Total harmonic distortion	< 10 % <sup>7)</sup>
U-OUT (working voltage)	60 V
Current set	DipSwitch

<sup>1) ±7.5%</sup> 

<sup>2)</sup> Safety voltage range

<sup>3)</sup> At 230 V, Input power 16.8 W max.

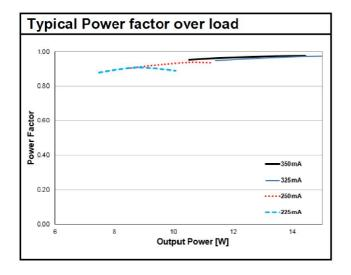
<sup>4)</sup> at 230 V, 50 Hz

<sup>5)</sup> Ripple average at 100 Hz

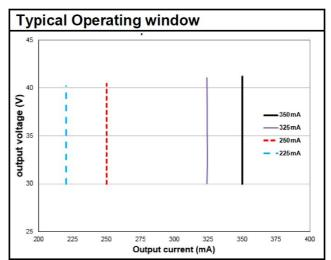
<sup>6)</sup> Full load at 230 V / 50 Hz

<sup>7)</sup> At full load, 230 V, 50 Hz / see graphs

#### Typical Power Factor v Load



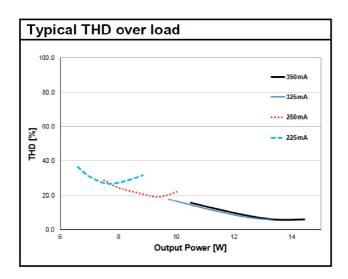
#### **Operating Window**



OT FIT 15/220-240/350 CS S MINI Typical Power Factor vs. Load

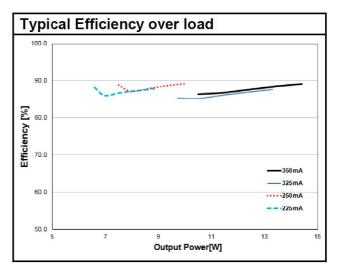
OT FIT 15/220-240/330 C3 3 WIINT TYPICAL FOWER FACTOR VS. LOAC

#### Typical THD v Load



OT FIT 15/220-240/350 CS S MINI Operating Window

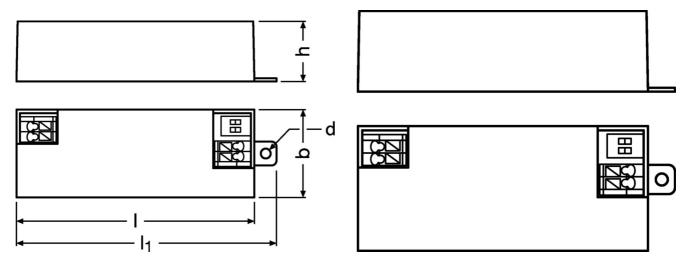
Typical Efficiency v Load 230 V 50 Hz



OT FIT 15/220-240/350 CS S MINI Typical THD Vs Load

OT FIT 15/220-240/350 CS S MINI Typical Efficiency vs. Load (230 V / 50 Hz)

#### **Dimensions & weight**



Length	87.0 mm			
Height	22.0 mm			
Width	35.0 mm			
Product weight	54.00 g			
Cable cross-section, input side	0.51.5 mm² / 0.751.5 mm² <sup>1)</sup>			
Cable cross-section, output side	0.51.5 mm² / 0.751.5 mm² <sup>1)</sup>			
Wire preparation length, input side	78 mm			
Wire preparation length, output side	78 mm			
Mounting hole spacing, length	not relevant mm			
Mounting hole spacing, width	not relevant mm			

<sup>1)</sup> Solid/ Flexible Leads

#### **Colors & materials**

Casing material	Plastic

#### Temperatures & operating conditions

Ambient temperature range	-20+55 °C
Max.housing temperature in case of fault	110 °C
Maximum temperature at tc test point	75 °C <sup>1)</sup>
Permitted rel. humidity during operation	585 % <sup>2)</sup>
Temperature range at storage	-2080 °C

<sup>1)</sup> Measured on tc point indicated on the product label.

<sup>2)</sup> Non-condensing

#### Lifespan

ECG lifetime	50000 h <sup>1)</sup>

1) At maximum T<sub>c</sub> = 75°C / 10% failure rate

#### Capabilities

Dimmable	No
Max. cable length to lamp/LED module	2.0 m <sup>1)</sup>
Overload protection	Automatic reversible
Overheating protection	Automatic reversible
Suitable for fixtures with prot. class	1/11
Suitable for through-wiring	No
Type of connection, input side	Push terminal
Type of connection, output side	Push terminal
Intended for no-load operation	No
No-load proof	Yes
Number of channels	1
Short-circuit protection	Automatic reversible

<sup>1)</sup> Output wires must be routed as close as possible to each other



#### **Programming**

Programming device	DIPswitch
1 rogramming device	Dii Switch

#### Certificates & standards

Type of protection	IP20			
Approval marks – approval	ENEC 05 / CCC / CE / RCM			
Standards	Acc. to IEC 61347-1 / Acc. to IEC 61347-2-13 / Acc. to IEC 62384 / Acc. to IEC 61000-3-2 / Acc. to IEC 61000-3-3 / Acc. to IEC 61547			

#### Logistical data

Commodity code	85044083900

#### **Environmental information**

Information according Art. 33 of EU Regulation (EC) 1907/2006 (REACh)			
Declaration No. in SCIP database In work			
Date of Declaration	29-07-2024		
Primary Article Identifier	4062172013406		
SCIP_STATUS	In work		
SCIP_ID			



#### Ecodesign regulation information:

Intended for use with LED modules.

The forward voltage of the LED light source shall be within the defined operating window of the control gear in all operating conditions including dimming if applicable.

Separate control gear and light sources must be disposed of at certified disposal companies in accordance with Directive 2012/19/EU (WEEE) in the EU and with Waste Electrical and Electronic Equipment (WEEE) Regulations 2013 in the UK. For this purpose, collection points for recycling centres and take-back systems (CRSO) are available from retailers or private disposal companies, which accept separate control gear and light sources free of charge. In this way, raw materials are conserved and materials are recycled.

#### **Download Data**

File			
Certificates PDF		►OT FIT CS MINI ENEC 35 106287 02 090623	
CAD data 3-dim Compressed		►OT FIT MINI CS S - built in 3D	
CAD data Compressed		►OT FIT MINI CS S - built in step	
Mandatory Publications PDF		►OT FIT CS MINI UK DoC 4294808 03 200923	
Mandatory Publications PDF ►OT FIT CS MINI CE 3669357 08 160523		►OT FIT CS MINI CE 3669357 08 160523	
User instruction	PDF	►UI OT FIT CS S MINI	



#### **Logistical Data**

Product code	Product description	Packaging unit (Pieces/Unit)	Dimensions (length x width x height)	Volume	Gross weight
4062172013406	OT FIT 15/220-240/350 CS S MINI	Shipping carton box 20 Pieces	187 x 186 x 67 mm	2.33 dm³	62.80 g

The mentioned product code describes the smallest quantity unit which can be ordered. One shipping unit can contain one or more single products. When placing an order, for the quantity please enter single or multiples of a shipping unit

#### Disclaimer

Subject to change without notice. Errors and omission excepted. Always make sure to use the most recent release.